
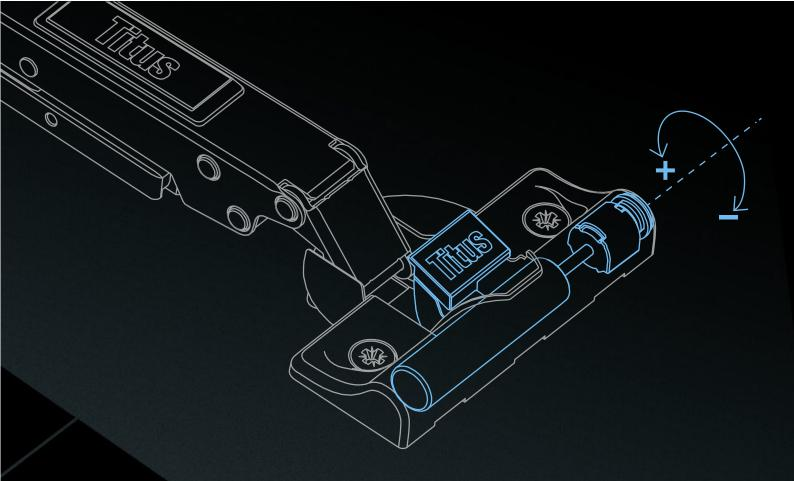


FURNITURE FITTINGS SYSTEMS

Conceled Hinges





Confident Close

The hinge is designed to provide consumer preferred way of soft closing action.

- Fast closing
- Late start of deceleration action
- Quiet landing with SoftTouch

Based on independent consumer researches.

One-for-All

- Damping on the hinge cup
- Damper, positioned transversal to the hinge allows for easy introduction of various hinge versions
- Damped and non-damped version on one mounting plate platform

Adjustable Damping

Flexibility to tune performance to wide range of applications

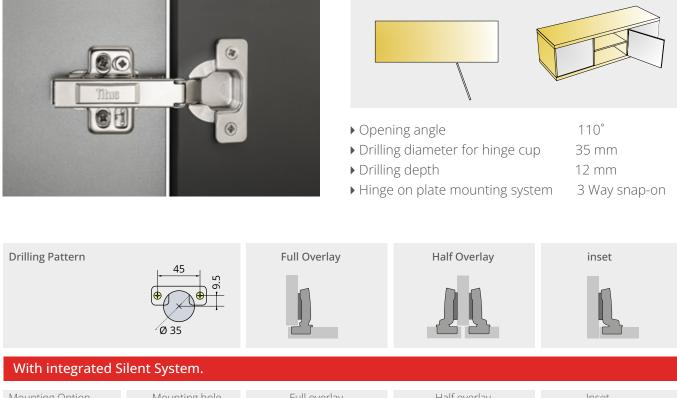
- Consistent performance over a wide range of doors of different sizes and weights
- Easy accessible button for intuitive and quick adjustment

Titus Damper Inside

- Efficient damping at any closing speed
- Reliable closing
- Damping force consistency



T-TYPE-I 110

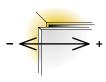


Mounting Option	Mounting hole Ø×T mm	Full overlay 150 Pcs.	Half overlay 150 Pcs.	lnset 150 Pcs.
screw on	-	100TK143	100TK144	100TK145
Pre-mounted 10.5mm expanding dowels	ø 10.5 x 5	100TK181	100TK182	100TK183

Damping adjustment

Door adjustment





Side adjustment +3/-1mm



Height adjustment +2/-2mm



Depth adjustment +4/-1mm





T-TYPE- 110 INTEGRATED SILENT SYSTEM

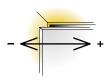


Mounting Option	Mounting hole Ø×T mm	Full overlay 150 Pcs.	Half overlay 150 Pcs.	lnset 150 Pcs.
screw on	-	100TK140	100TK141	100TK142
Pre-mounted 10.5mm expanding dowels	ø 10.5 x 5	100TK180	100TK181	100TK182

Damping adjustment

Door adjustment





Side adjustment +3/-1mm



Height adjustment +2/-2mm



Depth adjustment +4/-1mm



T-TYPE- I-95

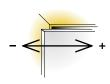


With integrated Silent System. Mounting Option Mounting hole Ø×T mm Full overlay 150 Pcs. Half overlay 150 Pcs. Inset 150 Pcs. screw on 100TK189 100TK190 100TK176

Damping adjustment

Door adjustment





Side adjustment +3/-1mm



Height adjustment +2/-2mm



Depth adjustment +4/-1mm





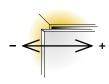
T-TYPE 95 INTEGRATED SILENT SYSTEM

	All and				
		► Drilli ► Drilli	ning angle ng diameter for hinge cup ng depth e on plate mounting systen	95° 35 mm 12 mm n 3 Way snap-on	
Drilling Pattern	45 5 6 0 35	Full Overlay	Half Overlay	inset	
With integrated Silent System.					
Mounting Option	Mounting hole Ø×T mm	Full overlay 150 Pcs.	Half overlay 150 Pcs.	Inset 150 Pcs.	
screw on	-	100TK187	100TK188	100TK175	

Damping adjustment

Door adjustment





Side adjustment +3/-1mm



Height adjustment +2/-2mm

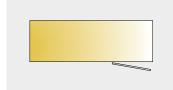


Depth adjustment +4/-1mm



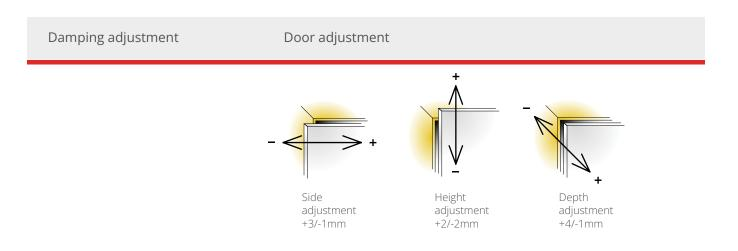
T-TYPE 170





- ▶ Opening angle
- Drilling diameter for hinge cup
- Drilling depth
- Hinge on plate mounting system
- 170°
- 35 mm
- 12 mm
- 3 Way snap-on

Drilling Pattern		Full Overlay	Half Overlay	
Ø 35			21	
Mounting Option	Mounting hole Ø×T mm	Full overlay 50 Pcs.	Half overlay 50 Pcs.	
screw on	-	100TK148	100TK149	

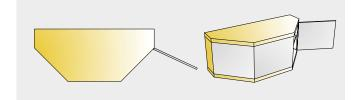






T-TYPE 110/45°

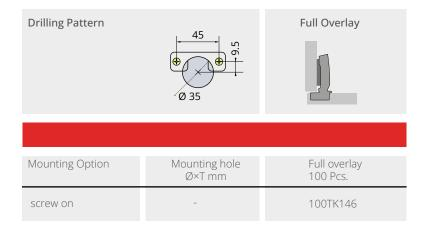


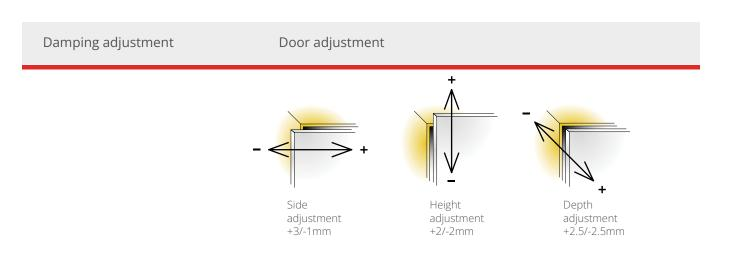


▶ Opening angle

▶ Drilling depth

- Drilling diameter for hinge cup
- 110° 35 mm
- 12 mm
- Hinge on plate mounting system
- 3 Way snap-on



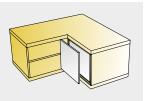






T-TYPE 110/90°





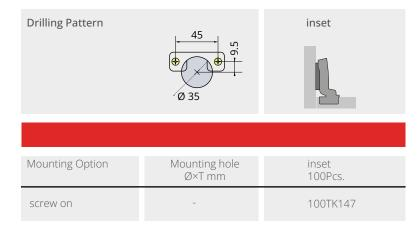
- ▶ Opening angle
- Drilling diameter for hinge cup

▶ Hinge on plate mounting system

- Drilling depth
- 35 mm 12 mm

110°

3 Way snap-on

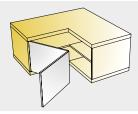


Damping adjustmentDoor adjustmentImage: Description of the second seco



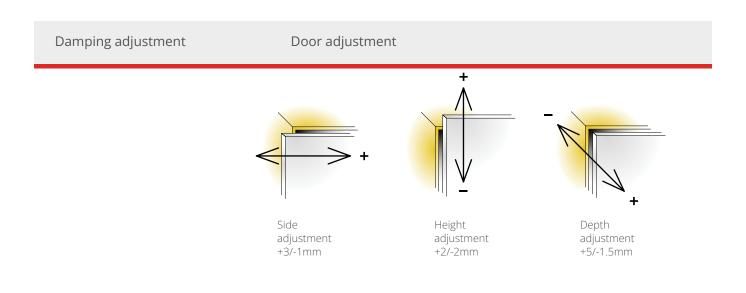
S-TYPE FOR PIE-CUT CORNER CABINET





- ▶ Opening angle
- Drilling diameter for hinge cup
- 110° 35 mm
- Drilling depth
 - 11 mm
- ▶ Hinge on plate mounting system snap-on

Drilling Pattern	45 9 0 35	Full Overlay
Mounting Option	Mounting hole Ø×T mm	Full overlay 100 Pcs.
screw on	-	100TK191

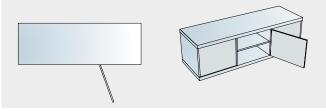






TERABLACK T-TYPE 110 INTEGRATED SILENT SYSTEM





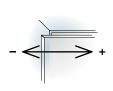
- ▶ Opening angle
- Drilling diameter for hinge cup
- Drilling depth
- ▶ Hinge on plate mounting system
- 110°
- 35 mm
- 12 mm
- 3 Way snap-on

Drilling Pattern	45 6 0 35	Full Overlay	Half Overlay	inset	
With integrated Silent System.					
Mounting Option	Mounting hole Ø×T mm	Full overlay 150 Pcs.	Half overlay 150 Pcs.	Inset 150 Pcs.	
Pre-mounted 10.5mm expanding dowels	ø 10.5 x 5	100TK177	100TK186	100TK178	

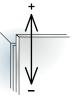
Damping adjustment

Door adjustment





Side adjustment +3/-1mm







Depth adjustment +4/-1mm



M +2010 1828 8889 / +2010 5084 6443 E info@elkhalil-wood.com A Alkattameya industrial zone , Area No.25 , Maadi Sokhna Road behind Petrogas, Cairo, Egypt.

N W W . E L K H A L I L - W O O D . C O M